#### **Product data sheet**

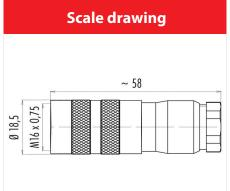
## Miniature connectors




Product description M16 IP67 female cable connector, Contacts: 14, 6.0 - 8.0 mm, shieldable, solder, IP67, UL

Area **M16 IP67 series 423**Order number **99 5652 00 14** 







You can find the component part drawing on the next page.

# **Technical data**

#### **General values**

Connector design
Connector locking system
Termination
Wire gauge (mm)
Wire gauge (AWG)
Cable outlet
Upper limit temperature
Lower limit temperature
Customs tariff number
Packaging Unit

# **Cable data**

Approval 1

female cable connector screw solder

max. 0.25 mm<sup>2</sup> max. 24 6.0 - 8.0 mm 95 °C - 30 °C 85369010

## UL

#### **Electrical values**

Rated current (40 °C) 3 A Rated voltage 60 V Rated impulse voltage 500 V Pollution degree Overvoltage category Insulating material group Ш  $\geq 10^{10} \, \Omega$ Insulation resistance EMC compliance shieldable Degree of protection IP67 > 500 Mating cycles Mechanical operation

### **Material**

Contact material CuSn (bronze)
Contact plating Au (gold)
Contact body material PBT (UL94 V-0)
REACH SVHC CAS 7439-92-1 (Lead)

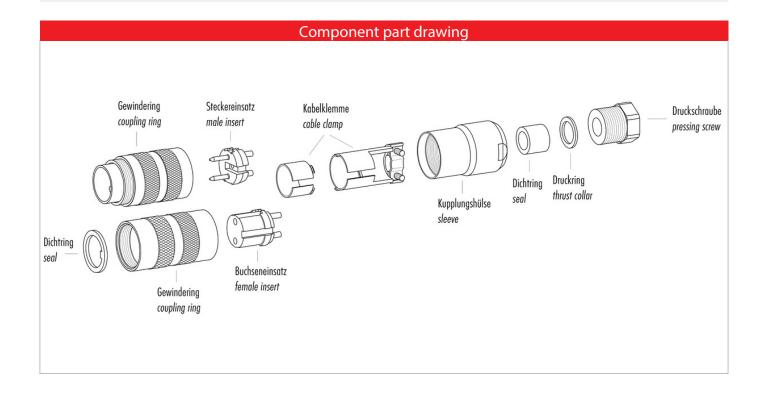
#### **Product data sheet**

# Miniature connectors



Product description M16 IP67 female cable connector, Contacts: 14, 6.0 - 8.0 mm, shieldable, solder, IP67, UL

Area **M16 IP67 series 423**Order number **99 5652 00 14** 



#### **Product data sheet**

# Miniature connectors



Product description M16 IP67 female cable connector, Contacts: 14, 6.0 - 8.0 mm, shieldable, solder, IP67, UL

Area **M16 IP67 series 423**Order number **99 5652 00 14** 

## Security notices

The connectors are designed for use in plant, control system and electrical equipment. The end user is responsible for checking whether the connectors are suitable for use in other applications.

Connectors with degree of protection IP 67 and IP 68 are not suitable for use under water. When used outdoors, the connectors must be separately protected against corrosion. For further information about IP degrees of protection refer to 'Technical support' in the Download Centre.

To lock the cable connector to the equipment connector, the threaded ring is tightened until it is 'finger-tight' (approx. 50 cNm).